

## GAT MONTHLY MEMBERSHIP PROGRESS REPORT

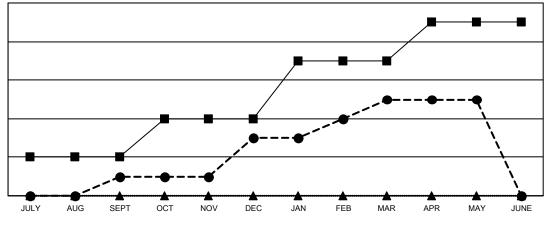
**Multiple District 21** 

Results as of: 5/31/2021

LOCATION: ARIZONA

Clubs				Members			
RESULTS FOR 2020-2021				RESULTS FOR 2020-2021			
QUARTER	NEW CLUB GOAL	NEW CLUBS	DROPPED CLUBS	QUARTER	MEMBER GROWTH NET GOAL	MEMBER GROWTH ACTUAL	DROPPED MEMBERS ACTUAL (including transfers)
JULY/AUG/SEPT	2	1	0	JULY/AUG/SEP		156	113
OCT/NOV/DEC	2	2	0	OCT/NOV/DEC		121	159
JAN/FEB/MAR	3	2	2	JAN/FEB/MAR	45	183	153
APR/MAY/JUNE	2	0	0	APR/MAY/JUNE	<u>45</u>	47	87





NOV

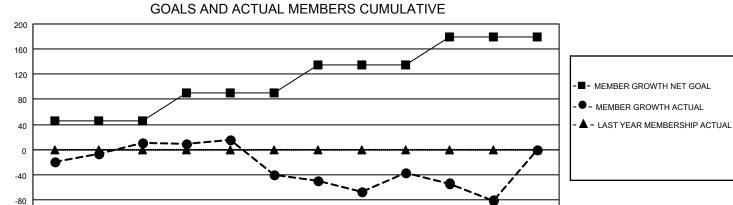
DEC

JAN



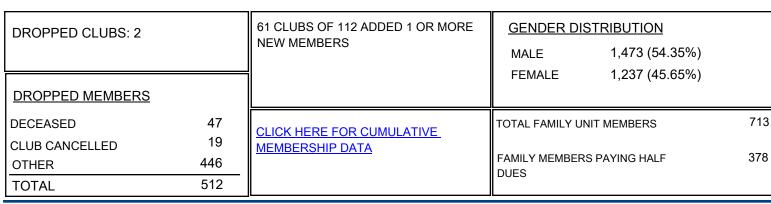
- CURRENT YEAR ACTUAL NEW CLUBS

- LAST YEAR ACTUAL NEW CLUBS



FFB

MAR



APR

MAY

JUNE

-120

JULY

AUG

SEPT

OCT

© Copyright 2021, Lions Clubs International, All Rights Reserved.